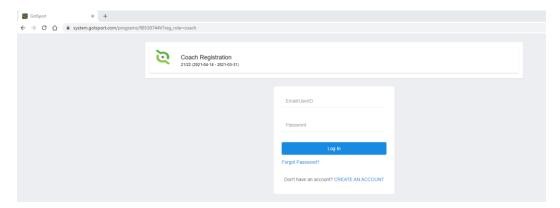
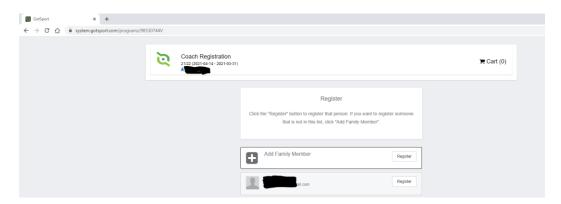
Use this link to register, https://system.gotsport.com/programs/93391E106?reg_role=coach

If you have an account, log in, if not, create a new account. You can use the same account you created when registering your child if you have already done so.



Click register next to your name, if you are not listed click "add family member".

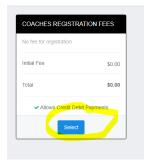


This will take you to your profile, make sure all the required fields are completed as well as uploading a picture, then SAVE.

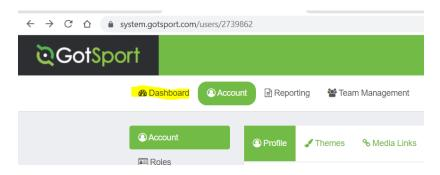
This will take you to emergency info, complete all required fields, CONTINUE.

You will now be on the registration tab. Complete, and sign, then SAVE. You will be asked to review and accept the COMMUNICABLE DISEASE/COVID-19 RELEASE OF LIABILITY AND ASSUMPTION OF RISK AGREEMENT, SYSL Code of Conduct, SYSL Return to Play. Click start for each of these, review, sign and SAVE each one. Click CONTINUE.

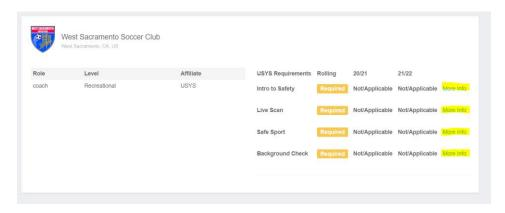
You should now be on the payment tab click select, checkout, then register. No payment is required.



To complete requirements, click on "dashboard" from your main account page.

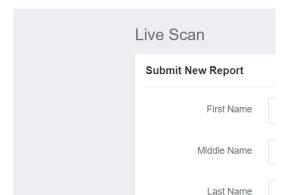


Scroll down and you will see your requirements. Click "more info" to complete.

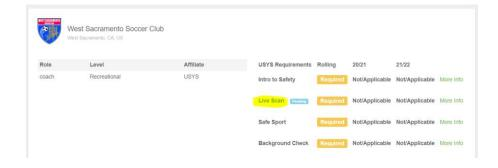


For the "live scan", complete your information and sign.

QGotSport



Upon submission, you will be redirected back to your profile where you may download the Live Scan form, click on "live scan". Print this form and take to Capital Live Scan at 5706 Broadway, Sacramento, CA 95820.



Follow these same steps for the "background check", you will either be directed to a questionnaire or it will be emailed to you, check your SPAM if you don't see it in your inbox, it may take up to an hour to receive. Once you receive, complete the questionnaire.

For "Intro to Safety" and "Safe Sport", you will complete these online trainings, you can find the link by clicking "more info" as shown above. You will receive a certificate once complete, save and then upload to your gotsport account. You can do so by going back in and clicking "more info", there will be an upload button.